

## **COVID-19 Surveillance Summary**

# Lyon County

# August 8 – August 21, 2021

## **Contact Tracing and Disease Investigation Update**

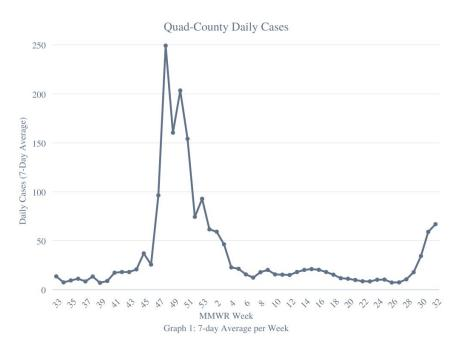
Being August 8, 2021 Carson City Health and Human Services COVID-19 Disease Investigation Team began prioritizing pediatric and school staff associated cases to assist schools in their role in providing safe environment for students and staff. From August 8 – August 21, 2021, the Carson City Health and Human Services COVID-19 Disease Investigation Team was able to attempt contact with one hundred percent of school associated cases within twenty-four hours and successfully contacted sixty-seven percent. Additionally, they were able to attempt contact seven percent of all cases in the two-week period within twenty-four hours and successfully contacted thirty-nine percent. The Investigation Team continues to utilize the more expanded investigation to collect information such as symptomology, medical history, and refocused exposure questions. As always, the information reported here is based on preliminary laboratory findings and completed survey investigations and does not necessarily represent all cases during this two-week period.

CCHHS continues to partner with the Nevada Resilience Project, who reaches out to cases, close contacts, and other members of the community impacted by COVID-19 that were identified as having challenges associated with the pandemic including, but not limited to, managing work or school, social isolation, mental health, and resource navigation. During this two-week period, the Resilience Ambassadors identified ten individuals, families, or organizational groups that could benefit from their services and have done several community events.

### **Quad-County Area Demographics**

Across the Quad-County area (Carson City, Douglas, Lyon, and Storey Counties), there were 926 new COVID-19 cases in the two-week period from August 8 – August 21, 2021. This is a five percent increase from the previously reported two-week period. The daily cases reported, based on a seven-day average, over this two-week period was sixty-six (Graph 1). This indicates that, on average, there have been sixty-six new cases each day throughout the Quad-County area.

Oftentimes lab reports are received with incomplete data and our survey data is on a delay. As such, the following demographic data has a significant percentage of

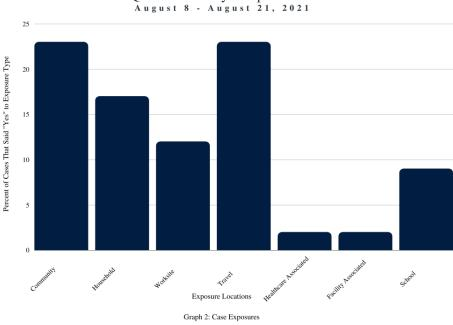


unknown or missing information. The average age across all counties was thirty-eight years old with a range of less than one years old to one hundred years old. Fifty-two percent of cases were female, and forty-eight percent were male. Of the cases that reported their race, eighty-two percent were reported as White, eleven percent of

cases were reported as other, three percent reported American Indian or Alaskan Native, less than one percent reported as Native Hawaiian or other Pacific Islander, one percent reported Black or African American, one percent Asian, and less than one percent preferred not to answer. Of those who reported their ethnicity, seventyseven percent reported as Non-Hispanic or Latino/a, twenty-two percent reported as Hispanic or Latino/a, and one percent preferred not to answer. There were six known hospitalizations across all counties during this twoweek period. There was a thirty-three percent increase from the previous two-week period. According to the Nevada Hospital Association report on August 18, 2021, hospitalizations remain stable in Northern Nevada but are increasing in COVID-19 patients. Ventilator use as well as ICU occupancy continues to are increase. There was a forty-seven percent increase from the previous week. There were eight COVID-19 related death across the four counties. Morbidity data is often delayed, so this number only represents the data that has been made available for this two-week period.

#### **Quad-County Area Exposure**

Among cases with complete information, the most common. known COVID-19 exposures were community and travel (Graph 2). Cases can have more than one exposure. The information on the graph and below indicates the percentage of cases that said "yes" to each question, independently. Approximately twenty-three percent of cases had related community exposure. This can be family gatherings, weddings, funerals, birthday parties, political events, or any other similar activity. Community exposure, as defined by the state, also refers to individuals that did not know



Quad County Exposures

where they were exposed. Twenty-three percent of cases had a travel exposure, indicating that the transmission occurred outside the county or state.

#### **Quad-County Area Schools**

Carson City, Douglas County, and Lyon County school districts are using the Abbott BinaxNOW, a rapid antigen test that detects a specific viral antigen for the virus that causes COVID-19. In alignment with the CDC guidance, schools are utilizing the BinaxNOW for faculty and students to quickly isolate positive individuals and end quarantine for close contacts after seven days. School cases represented in this report are PCR, molecular positive cases, and the Abbott BinaxNOW test.

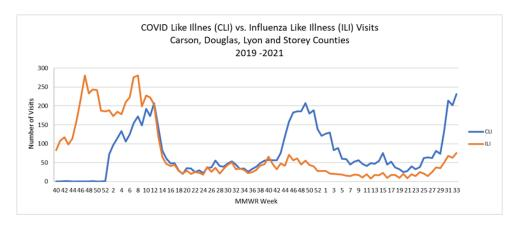
There were one hundred student case investigations completed from August 8- August 21, 2021. Of these student cases, twenty-eight percent attended school during their infectious period. There were also nine school faculty cases who tested positive for COVID-19. Of these faculty cases, thirty-three percent attended school while infectious. Our school biostatistician works closely with schools to help with contact tracing, case surveillance, and the implementation of mitigation strategies.

## **COVID-19 Variants of Concern**

The Nevada State Public Health Laboratory (NSPHL) conducts genome sequencing from a sample of confirmed COVID-19 cases as part of disease surveillance which helps identify new and emerging variants. The emergence of new variants is a natural occurrence in infectious diseases. According to the CDC, there are currently four COVID-19 variants of concern across the United States. Knowledge of emerging SARS-CoV-2 variants is quickly evolving, however there is evidence indicating that these variants are more transmissible. According to the NSPHL, B.1.167.2, also known as the Delta (India.) variant, is the most prevalent SARS-CoV-2 variant among all the samples sequences in Nevada followed by the newly classified variant of concern, B.1.1.7 also known as the Alpha (UK) variant. The Quad-County reported zero B.1.1.7 variant cases and twenty-one B.1.167.2 variant cases from August 8 – August 21, 2021. Data is often delayed due to the sequencing processes. Additionally, sequencing is conducted using only samples submitted to the NSPHL, which may not always include commercial laboratory samples and does not include Abbott BinaxNOW tests or other rapid antigen tests.

### Quad-County COVID-19 Syndromic Surveillance

CCHHS utilizes the Nevada ESSENCE system for syndromic surveillance. Syndromic surveillance provides public health officials with a timely system for detecting, understanding, and monitoring health events. By tracking symptoms of patients in emergency departments and urgent cares—before a diagnosis



is confirmed—public health can detect unusual levels of illness to determine whether a response is warranted. Syndromic data can serve as an early warning system for public health concerns such as flu outbreaks and other infectious disease such as COVID-19. The following CDC syndromic surveillance definitions (CLI CC with CLI DD and Coronavirus DD v1 and ILI) were plotted (Graph 3). For MMWR weeks 30 and 31, the Quad Counties are seeing an increase in COVID like Illness (CLI) and Influenza like Illness (ILI) in emergency departments compared to previous weeks and is slightly higher.

### **Quad-County Vaccinations**

According to the Nevada State COVID-19 Dashboard, approximately forty-six percent of Quad County residents are fully vaccinated as of August 18, 2021. Carson City Health and Human Services continues to work with community stakeholders on vaccination outreach to increase vaccination rates among the community.

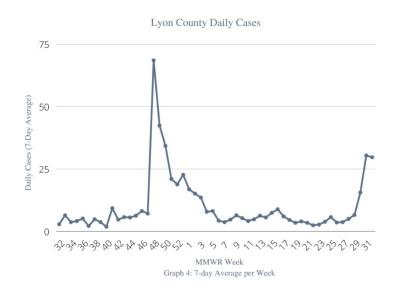
### Lyon County Surveillance Summary

From August 8 – August 21, 2021, there were 396 confirmed cases reported in Lyon County. This represents approximately forty-three percent of all Quad-County cases during this two-week period. This is a six percent decrease from the previous two-week period. The zip code in Lyon County that reported the highest number of cases during this two-week period was zip code 89408 (Table 1).

Zip Codes	Cases Reported
89403	84
89408	191
89429	28
89430	3
89444	7
89447	77
89706	6

Table 1. Carson City Cases by Zip Code

The daily cases reported, based on a seven-day average, over this two-week period was twentyeight. This indicates that, on average, there have been twenty-eight new cases each day throughout Lyon County. Lyon County has seen an increase in the average number of cases reported each week (Graph 4). Fifty percent of cases were female, and fifty percent were male. The average age of Lyon County cases was thirty-seven years old.



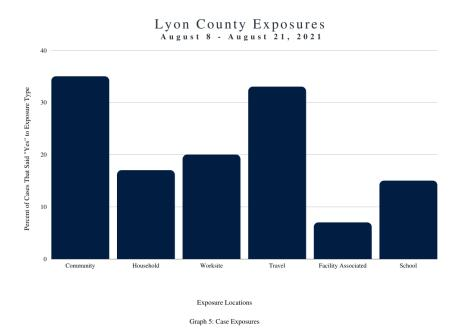
#### Lyon County Schools

There were forty-three student case investigations completed from August 8 – August 21, 2021. Of these student cases, two percent attended school while infectious. Additionally, there were four school faculty members that tested positive for COVID-19 and twenty-five percent attended school while infectious.

#### Lyon County Exposure

Of those with known exposures, six percent were exposed in the community. Four percent of cases were exposed during travel. The graph shows more information on Lyon County exposures (Graph 5). Just as above, exposure questions are independent, meaning an individual can answer "yes" to more than one exposure type.

CCHHS's COVID-19 Epidemiologist is working closely with the state and the facilities to track the transmission and ensure mitigation efforts are in place. Transmission trends are challenging to track or predict.



#### Lyon County Vaccinations

According to the Nevada State COVID-19 Dashboard, approximately forty percent of Lyon County residents are fully vaccinated as of August 18, 2021. Carson City Health and Human Services continues to work with community stakeholders on vaccination outreach to increase vaccination rates among the community.