









### **COVID-19 Surveillance Summary**

### MMWR Weeks 28-29 July 17-30, 2022

#### **Overview**

Carson City Health and Human Services COVID-19 Disease Investigation Team prioritizes pediatric and school staff associated cases. The Investigation Team continues to utilize a full investigation to collect information such as symptomology, medical history, and refocused exposure questions. The following report is based on preliminary laboratory findings and completed survey investigations and only represents reported cases. This report's numbers represent cases that were reported within this two-week period unless otherwise stated.

### **Quad County Cases:**

• New Cases: 547

• Percent Change (from past 2 weeks): -44%

• 7-Day Average: 78

### **Quad County Demographics:**

Average Age: 49

Gender

Male: 46%Female: 54%

Race

American Indian or Alaskan Native: 3%

o Asian: 2%

o Black or African American: 2%

o White: 85%

Ethnicity

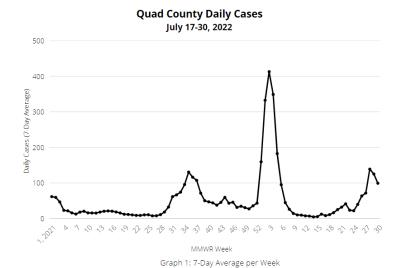
Hispanic or Latino/a: 16%Non-Hispanic or Latino: 84%

### **Quad County Hospitalizations:**

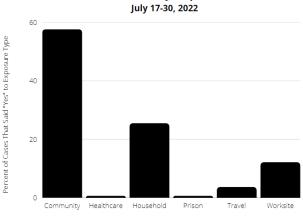
- There were 5 known hospitalizations, a 75% decrease from the previous two-week period.
- According to the Nevada Hospital Association report on July 27, 2022, hospitalizations are stagnant in Northern Nevada.

#### **Quad County Vaccinations:**

According to the Nevada State COVID-19
 Dashboard, 56% of Quad County Residents
 are fully vaccinated as of July 30, 2022.



# **Quad County Exposures**



Exposure Location

Graph 2. Case Exposures

### **Carson City**

# **Carson City Cases:**

• New Cases: 224

• Percent Change: -49%

• 7-day Average: 32

# **Carson City Demographics:**

• Average Age: 50

• Gender:

Male: 45% Female: 55%

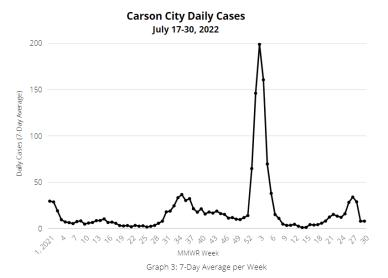
# **Carson City Vaccinations**

• According to the Nevada State COVID-19 Dashboard, 63% of Carson City residents are fully vaccinated as of July 30, 2022.

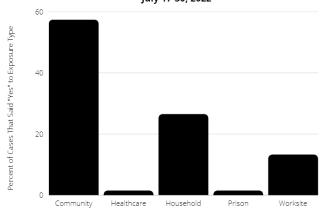
# **Case Count by Zip Code:**

Zip Codes	Cases Reported
89701	101
89702	6
89703	42
89705	2
89706	72
89721	1

Table 1. Carson City Cases by Zip Code



### Carson City Exposures July 17-30, 2022



Exposure Location

Graph 4. Case Exposures